Model: PRO7.5/PRO7.5E

Portable Generator

KOHLER





The KOHLER Advantage

• Built to Last Since 1920

For over 90 years, hospitals, airports and military bases around the world have depended on KOHLER generators.

Premium Warranty

You get our premium 3-year limited warranty backed by a network of more than 10,000 dealers.

Custom Kits

Legs, handles, wheels, lifting kits - whatever you want, any way you want it.

• Free Loaner Program*

If your KOHLER generator ever goes down, just swing by one of our select dealers. We'll provide a free loaner unit for warranty repairs exceeding 24 hours.

Standard Features

Easy Refills

Accu-Fill[™] feature provides safe, easy refilling – and less spilling - with angled fuel inlet.

• Extra Engine Protection

Oil Sentry[™] automatically shuts engine down in low-oil conditions.

OSHA-Compliant

When properly used, it's equipped to meet OSHA requirements.

Easy Reminders

Maintenance Minder displays hours of run time and lights up to remind you of oil/spark plug/filter changes.

GCFI Outlets

Ground-fault circuit interrupter detects unbalanced electrical current and safely shuts down power.

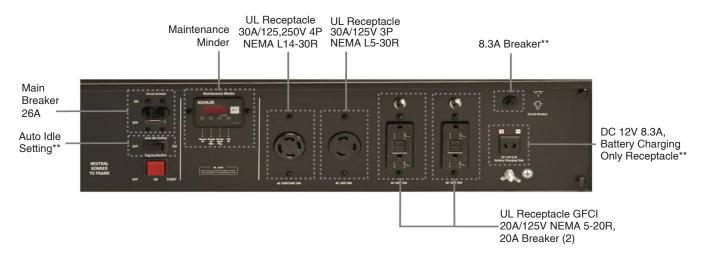
Safeguards Your Investment

Automatic voltage regulator keeps voltage consistent to avoid surges or other damage.

Fuel Saver**

Auto-idle feature automatically set the engine to idle to save fuel.

Control Panel



^{*} At participating dealers, based on availablilty.
** Featured only in model PRO7.5E

Specifications

Model Name	PR07.5	PRO7.5E	
Model spec	PA-PRO75-3001 PA-PRO75-2001 PA-PRO75-1001	PA-PRO75E-3001 PA-PRO75E-2001 PA-PRO75E-1001	
Compliance	3001 (EPA/CARB) 2001 (EPA) 1001 (EPA/CSA)		
AC rated output (running watts)	6,300		
AC maximum output (motor starting watts)	7,500		
AC voltage	120/240		
AC frequency (Hz)	57.5-63		
Total Harmonic Distortion	≤ 5%		
Rated VAC amperage	52.5/26.25		
Max rated amperage	62.5/31.25		
Engine displacement	429cc		
Fuel type	Gasoline		
Engine RPM	3450-3750 SAE30 Yes Manual on engine		
Recommended oil			
Automatic voltage regulation			
Choke location			
Fuel shut off	In tank w/filter		
Starting method	Recoil only	Recoil & Electric	
Low oil shutdown method	Low level		
Neutral	Neutral Bonded to Frame		
Start switch type	Toggle Type Off-On (Red)	Toggle Type Off-On-Start (Red)	
Switch location	On control panel		
Fuel gauge	Yes		
Fuel tank capacity	8 gal/30 liters		
Run time @ 50% (hours)	12 3 years		
Warranty - Residential			
Warranty - Commercial	3 уе	ears	

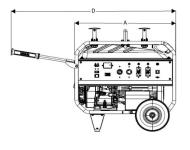
Available Options


- Wheel Kit (Ø10 by 3 inch)
- Leg Kit
- Wheelbarrow Handle Kit
- Auto-Locking Hand Truck Handle Kit
- Lifting Kit
- Extension Cord Management Kit
- Isolator Kit

Generator Set Dimensions and Weights


A mm (in.):	747 (29.4)	Carton Length m			
B mm (in.):	544 (21.4)	Carton Width mm			
C mm (in.):	566 (22.3)	Carton Height mi			
D mm (in.)	1219 (48)	Shipping Weight			
E mm (in.):	762 (30)	PRO7.5:			
F mm (in.):	114 (4.5)	PRO7.5E:			
G mm (in):	140 (5.5)				
Unit Weight lbs (kg):					
PRO 7.5:	199 (90)				
PRO 7.5E:	219 (99)	_			

Carton Length mm (in.):	777 (31)	
Carton Width mm (in.):	572 (23)	
Carton Height mm (in.):	599 (24)	
Shipping Weight lbs (kg)		
PRO7.5:	203 (92)	
PRO7.5E:	223 (101)





NOTE: Dimensions are provided for reference only and should not be used for planning installation. Contact your local distributor for more detailed information.



© 2014 by Kohler Co. All rights reserved.